

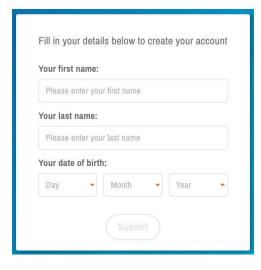
Sparx top tips for parents

Encouraging good habits

- Try and set up a quiet work area for your child if possible. If you do not have the space, consider setting aside routine 'quiet times' during the day, when children can concentrate, even if only for short periods of time.
- It is important that students keep a record of their work when learning at home, so providing them with paper if they do not have their homework book is recommended. This can then be stuck into their homework book. They may still need their teacher's support, and they in turn may want to see student workings.
- Keep in contact with your child's teacher or encourage your child to keep in contact with them themself.

Getting logged in to Sparx

- Go to https://sparx.co.uk/ in the top right corner and select student login.
 Here they will be asked to start typing the name of their school before being prompted to select it from a dropdown list.
- If this is the first time your child has logged in, they will need to select New Sparx User and enter their name and their date of birth to confirm their username.





 They will then be asked to set their own password, which they will need to remember!

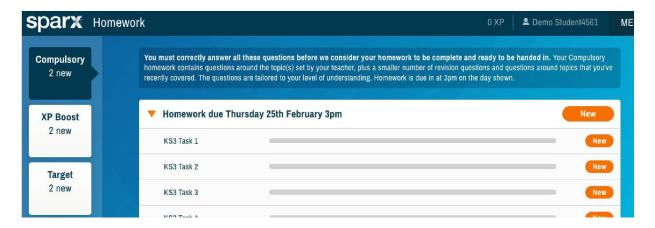
Note: This password needs to **contain at least 6 characters**. The screen will inform the student once their password passes this rule.



• If your child has forgotten their password, they should contact their teacher who will be able to reset it for them.

What exactly is Sparx Maths Homework?

- Sparx homework is tailored to your child and should offer them just the right level of challenge, based on the topics that their teacher has set.
- Homework contains 3 elements: Compulsory, XP Boost and Target.
- All questions in the Compulsory section must be answered correctly for the homework to be marked as complete.
- Each task bar will show as green when fully complete. For the homework to be classed as complete, all task bars for that homework need to be fully green. The percentage of homework complete will show on the menu page:




- XP Boost questions are at a similar level to Compulsory ones and offer extra practice.
- Target questions have been designed to challenge your child. You will
 receive a link to a video in your parent email each week, to help you offer
 them support and encouragement with their Target homework.
- If a student receives too much assistance with their homework, Sparx may think they are able to tackle more difficult questions and their work could get harder. To prevent this, always encourage them to attempt the question first and to watch the support video before getting help.



Why are there bookwork checks, and how do they work?

- We believe that a good standard of bookwork is very important in helping students to embed good practice, and to help them and their teachers to keep track of any misconceptions.
- In Sparx, every question is accompanied by a 'bookwork code'.
- Your child should write this down, and then write their workings and answer next to the code.
- When they are asked for the answer they gave for a particular bookwork code, they need to give the exact answer they wrote down, even if it was wrong.
- Here's an example of good bookwork as you can see, all workings and wrong answers have been recorded:



- If a student fails a bookwork check in Sparx, they will need to re-do the question, even if they originally gave the correct answer. This is to encourage them to record their workings.
- The more bookwork checks your child gets correct, the fewer they will see.



How can I support my child when they are stuck?

- Even if your child thinks they will answer incorrectly, they should make the
 first attempt on a question without assistance. This will enable the teacher
 to see what they are working on, and helps Sparx correctly determine their
 level.
- Each question is accompanied by a help video. Watching the video with your child is a great way to support and encourage them with the question.
- If your child gets a question wrong three times, Sparx will suggest they seek help.
- The teacher will also be notified that they need help with this question.
- You can also contact the child's teacher for help.
- To help the teacher, we recommend supporting your child in writing down their workings clearly in their book. You can share this with the teacher to help them identify the problem.

What happens if my child cannot complete their work?

• If for some reason they cannot complete the work that has been set, you, or your child should contact their teacher and seek further advice.

What is XP?

- Sparx XP or 'Experience Points' is an effort-based points system that we can use to support and inform their own reward schemes.
- Students earn XP when they complete a task or win a reward game.
- Tasks from different homework types earn different numbers of points, for example students can earn more XP if they complete XP Boost and Target homework tasks compared with Compulsory ones.
- Students go up a Sparx level for every 10,000 XP they collect. They can be encouraged to increase their number of XP by completing all their XP Boost and Target homework.

Questions with extended written answers

- Some questions in Sparx cannot be entered online but should instead be written down for the teacher to check.
- Sparx will prompt the student to answer 'I have done this' for these questions, and the teacher may follow up with them later.